

# ANIMAL RESEARCH: Sharks


||

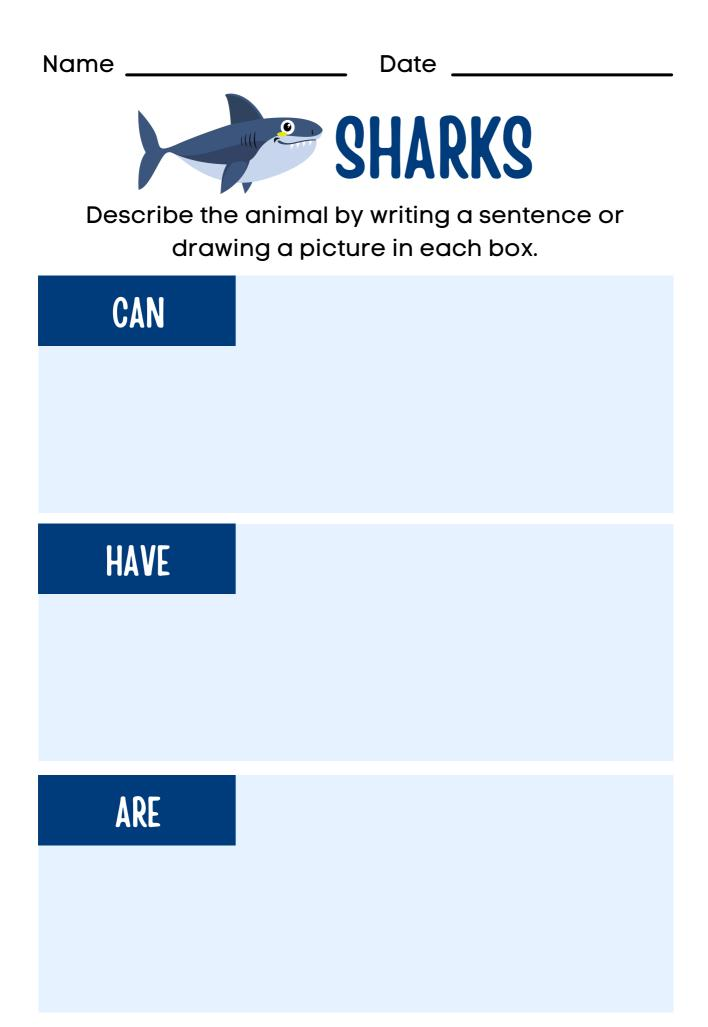


Date



Find books about sharks. Spend a few minutes flipping through the books. Then fill in the first two columns of the chart below. Fill in the last column after you have done your research.







Date \_\_\_\_\_

# ALL ABOUT SHARKS

What are sharks?

Where do they live?

What do they eat?





Date \_\_\_\_

# ALL ABOUT SHARKS

#### What parts do they have?

What can they do?

How do they move?





# ALL ABOUT SHARKS

#### Why are sharks important?

What happens if there are no sharks?

How can we save sharks?






Date

# FUN FACTS ABOUT SHARKS

Fill in the shapes with information that you find.



# PARTS OF A SHARK

Look at the illustration of a shark. Label its parts and describe the function of each part.



Date \_\_\_\_

# LIFE CYCLE OF A SHARK

Paste a picture of the life cycle of a shark.

Describe the life cycle of a shark.



Date \_\_\_\_\_



What new words have you learned as you do your research? Write them below.

WORD	MEANING	PICTURE




Date

# **ANIMAL RESEARCH REPORT**

**TOPIC: SHARKS** 

**Key Points**:



Summary:

